

Specialty Coverages

Coverages









% of 2016 SLTX Premium

.4%

3%



\$109M

2014

2015

\$134M

2016

150

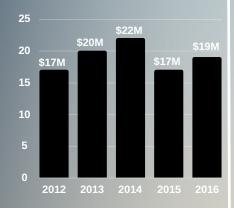
50

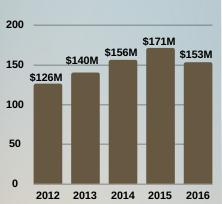
\$100M \$98M

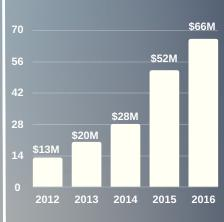
2012 2013

1%

5 Year Comparison







5 Year Increase 13%

22%

34%

412%